

Safety Time-Out Resource Deck













19 May 2022

2:00PM - 3:00PM

Resources for Managers, Supervisors and WSHOs



Forklift Safety

- WSH Guidelines for Forklift Safety Truck
 - https://tinyurl.com/yc8wpf9y



- Safety Time Out sample checklist for Pre-Operation of Forklifts
 - https://tinyurl.com/5wnvnsa9

- Forklift Safety Pack
 - https://tinyurl.com/33tpbmkb





Work at Height Safety (Part 1 of 2)

- Safety Time Out sample checklist for Working at Height
 - https://tinyurl.com/jd7mtcbp



- Code of Practice for Working Safely at Heights
 - https://tinyurl.com/5xtxdzmz



- WSH Guidelines on Personal Protective Equipment for Work at Heights
 - <u>https://tinyurl.com/2p93wrdt</u>



Work at Height Safety (Part 2 of 2)

- WSH Guidelines on Anchorage, Lifelines and Temporary
 Edge Protection Systems
 - https://tinyurl.com/3r3u5dhb
- WSH Guidelines for Working safely on Roofs (Revised, 2013)
 - <u>https://tinyurl.com/bde6bsr2</u>



Ladder Safety

- Ladder Safety Pack
 - https://tinyurl.com/bdefj5ew






Resources for Workers



Forklift Safety (Part 1 of 4)



6 Basic WSH Rules for Safe Forklift Operation





Forklift Safety (Part 2 of 4)





English



Mandarin



Bengali



Tamil



Forklift Safety (Part 3 of 4)





English



Bengali



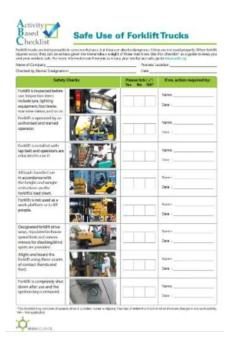
Mandarin



Tamil



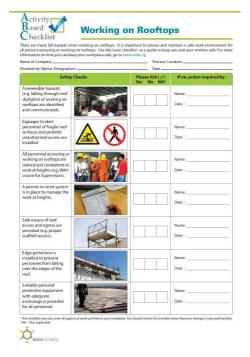
Forklift Safety (Part 4 of 4)



Safe Use of Forklift Trucks checklist




Work at Height Safety (Part 1 of 2)



Working on Rooftops checklist



Work at Height Safety (Part 2 of 2)



Worker's Safety Handbook for Work at Height (English)





Ladder Safety

	u can keep your workplace safe, go to www.wshc.sg Process/ Location		
necked by (Name/ Designation)			
Safety Checks	Please tick (✓) If no, act Yes No NA*	ion required by:	
adder is in good working condition without any visible defects.	Name:		
adder is extended fully before starting work.			
adder is placed on stable and level ground.			
Workers are instructed not to work on the top ung of the ladder.			
Workers are instructed out to carry any object in their hands when climbing a ladder.			
A worker is holding on o the ladder when his co-worker is on it.	Name:		
Vorkers maintain three soints of contact with the adder at all times (two egs and one hand, or two lands and one leg).	A-LES AND		
Vorkers are wearing proper footwear, for example, non-slip flat hose, when using a adder.	7		

Safe Use of Ladders Checklist



